

# CUSTOMIZABLE PEDICLE SCREW INSTRUMENTS AND SETS

WITH STAINLESS STEEL TRAYS / INSERTS

### INDEX

20
21
21
22
23
24
25
26
27
28
29
30
31
32
33
34
35

Rod bender
Rod holder, stable
Distractor forceps
Compressor forceps
Parallel-distractor forceps
Parallel-compressor forceps41
Coronal-bender, left
Coronal-bender, right
Insitu-bender, left
Insitu-bender, right
Silicone handles
Coupling systems
Customization options
About Rudischhauser GmbH



## RUDISCHHAUSER CUSTOMIZABLE PEDICLE SCREW INSTRUMENTS AND SETS

Posterior interbody fusion techniques are increasingly recommended by spine surgeons. Improved surgical techniques and improved interbody implants are among the reasons interest in these techniques is increasing. Posterior procedures with transpedicular instrumentation provides both posterior and anterior stabilization through different kind of incision and approaches.

Posterior fusion represents a wide spectrum of techniques.

The udischhauser standard pedicle screw instruments, trays and set configuration are indicated to bring the right support to perform a transpedicular stabilization for one or more level from lumbar to cervical according to the right indication and requirements of the customers.

A variety of Ri-instrument sizes, geometries, handles as well as customized instruments are available for the preparation, implantation and fixation.

udischhauser Surgical Instruments and Implant Manufacturing GmbH is developing and producing the highest quality with long term experience by using latest technology since 1954.

With our own design and development department we develop, optimize and employ state of the art manufacturing. We work in close cooperation with our worldwide customers, in accordance with latest requirements of international markets.

Our goods range from delicate micro instruments to complete assemblies with inhouse UDI laser marking to suit the latest requirements for QM and individual customer requirements.

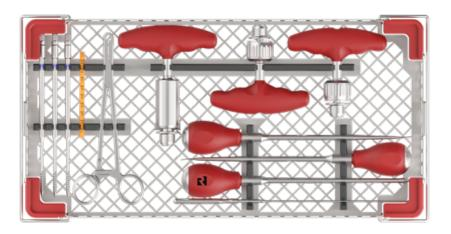
Rudischhauser GmbH is DIN EN ISO 13485:2016 certified and FDA registered by FDA 21 CFR part 820 standard.





### CUSTOMIZABLE PEDICLE SCREW INSTRUMENTS AND SETS

#### TRAY 1

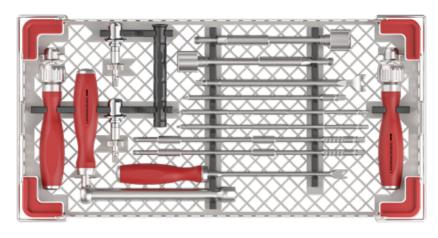


ITEM-ID	DESCRIPTION
R12-0K40XX-1S	Pedicle opener with stop
R12-VK40XX-1G	Pedicle awl straight
R12-VK40XX-1B	Pedicle awl curved
R12-WH70000-S1	Sounding probe, straight
	Thread cutter with square adapter ¼"
	Templates in silicone
	Rodholder, small
	T-Quick change ratched handle with $4\!\!\!/^{\!\!\!\!\!/}$ connector, cannulated
	T-Torque quick change handle 12 NM with ¼" connector
R12-VK40XX-2G	Pedicle awl straight, small (optional)
R12-VK40XX-2B	Pedicle awl curved, small (optional)
R12-VK40XX-1T	Pedicle awl straight, cannulated with trokar (optional)
R12-WH70000-C1	Sounding probe, curved (optional)
	Guide pin, A and B-Type (optional)
R12-U000000-C1	Rod caliper, 30 — 130 mm
	Thread cutter, cannulated with square adapter ¼" (optional)
R12-HT23X-A3	T-Quick change handle with $\frac{1}{4}$ " connector, cannulated (optional)


Standard tray contents. Individual tray and insert configuration with different instruments types, dimensions and handles available on request.



### TRAY 2 TRAY 3




ITEM-ID	DESCRIPTION
R12-HVK003	Screwdriver with square adapter $\mbox{\em 4}''$ for polyaxial and monoaxial PD-screws,
	cannulated, dismountable
R13-IVK001	Screwdriver reposition with hex and square adapter ¼"
R12-LVK001	Screwdriver with hex and square adapter ¼"
R13-H00000-01	Screwdriver with torx and square adapter 1/4"
R13-ED20XX-P1	Rod pusher, straight with silicone handle
R13-LVK100-R1	Rod fork with square adapter ¼"
R13-LD23XX-CT	Counter torque with silicone handle
R13-IH0R55-00	Hexagonal eye key (optional)
R13-ED20XX-P2	Rod pusher, curved with silicone handle (optional)
R13-ED20XX-R1	Rod fork (optional)
R13-LVK100-CT	Counter torque with square adapter ¼"(optional)



ITEM-ID	DESCRIPTION
R13-IPH001-L1	Persuader L-form, dismountable
R13-PH2055-01	Reduction screw head breaker
R13-RH4000	Rod bender
R13-IH3S00	Rod holder, stable
R13-IH30xx-D1	Distractor forceps
R13-IH30xx-K1	Compressor forceps
R13-IPH001-S1	Persuader Straight-form, dismountable (optional)
R13-IPH001-T1	Persuader Tower-form, dismountable (optional)
R13-IH360xx-D2	Parallel-distractor forceps (optional)
R13-IH30xx-K2	Parallel compressor forceps (optional)
R13-ID23XX-Lx	Coronal bender, left (optional)
R13-ID23XX-Rx	Coronal bender, right (optional)
R13-IH0L00-xx	Insitu-bender, left (optional)
R13-IH0R00-xx	Insitu-bender, right (optional)




### PEDICLE OPENER WITH STOP






### PEDICLE AWL STRAIGHT






### PEDICLE AWL STRAIGHT, SMALL

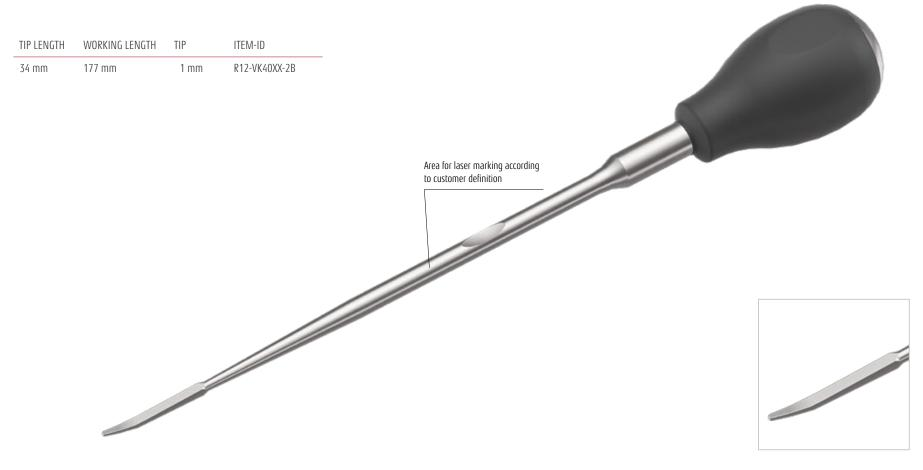




### PEDICLE AWL CURVED




### PEDICLE AWL CURVED, SMALL

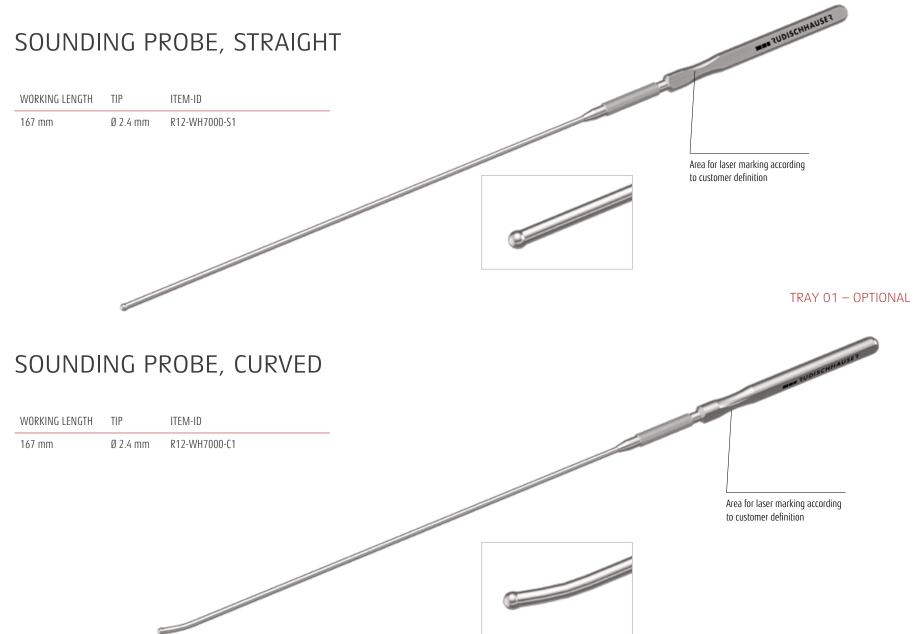




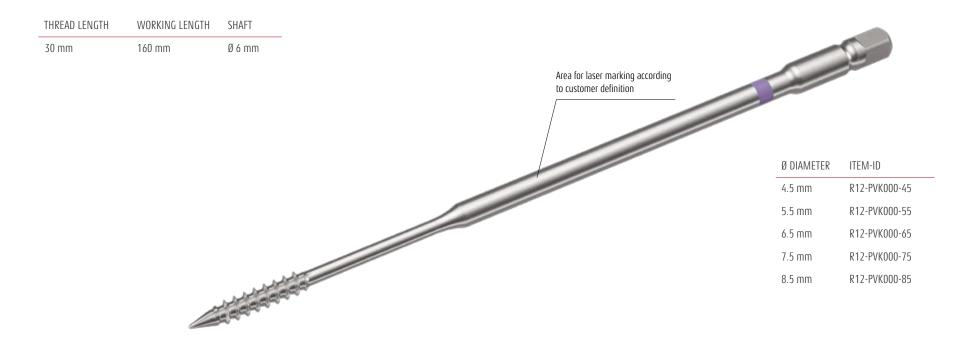
### PEDICLE AWL STRAIGHT, CANNULATED WITH TROKAR

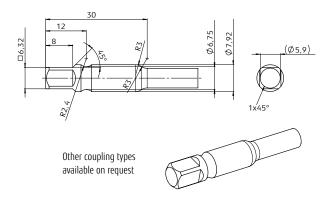






### THREAD CUTTER WITH SQUARE ADAPTER 1/4"

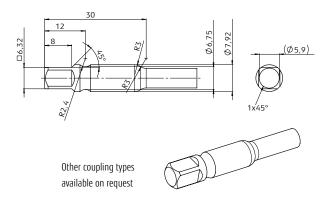






### THREAD CUTTER, CANNULATED WITH SQUARE ADAPTER 1/4"

HREAD LENGTH	WORKING LENGTH	SHAFT		
30 mm	160 mm	Ø 6 mm		
			Area for laser marking according to customer definition	
				Ø DIAMETER
				5.5 mm
				6.5 mm
				7.5 mm

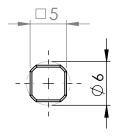




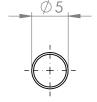
### GUIDE PIN, A- AND B-TYPE

LENGTH	WORKING LENGTH	TIP
45 mm	40 mm	Ø 3 mm









Ø DIAMETER	ITEM-ID
3.5 mm	R12-000040-PL

### TEMPLATES IN SILICONE

LENGTH	MATERIAL	ITEM-ID	Ø DIAMETER
100 mm	Stainless steel / silicone	R12-U100XX-0E	on request
120 mm	Stainless steel / silicone	R12-U120XX-0E	on request
200 mm	Stainless steel / silicone	R12-U200XX-0E	on request
300 mm	Stainless steel / silicone	R12-U300XX-0E	on request
400 mm	Stainless steel / silicone	R12-U100XX-0E	on request
500 mm	Stainless steel / silicone	R12-U100XX-0E	on request
100 mm	Nitinol / silicone	R12-U100XX-0N	on request
120 mm	Nitinol / silicone	R12-U120XX-0N	on request
200 mm	Nitinol / silicone	R12-U200XX-0N	on request
300 mm	Nitinol / silicone	R12-U300XX-0N	on request
400 mm	Nitinol / silicone	R12-U100XX-0N	on request
500 mm	Nitinol / silicone	R12-U100XX-0N	on request



#### **AVAILABLE COLORS**

COLOR	COL	.OR	
01	R.A	AL 1016	sulfur yellow
02	R.A	AL 1006	maize yellow
03	R.A	AL 2004	pure orange
04	R.A	AL 3000	flame red
05	R.A	AL 6010	grass green
06	R.A	AL 5015	sky blue
07	RA	AL 5002	ultramarine blue
08	R.A	AL 5010	gentian blue
09	R.A	AL 7031	blue grey
10	RA	AL 9005	jet black
11	RA	AL 4008	signal violet
12	R.A	AL 3001	signal red
13	R.A	AL 1107077	neon green
14	RA	AL 7036	grey
15	St	ainless steel	
16	PF	PSU	


#### COLOR CODES

The XX in the item number must be replaced with the corresponding color code, e.g. 04 for flame red color.



## SCREWDRIVER WITH SQUARE ADAPTER 1/4" FOR POLYAXIAL AND MONOAXIAL PD-SCREWS, CANNULATED, DISMOUNTABLE

LENGTH	TIP	ITEM-ID
265.8 mm	can be customized	R12-HVK003-PO Polyaxial Screw
265.8 mm	can be customized	R12-HVK003-M0 Monoaxial Screw



### ROD CALIPER, 30 – 130 MM

LENGTH	ITEM-ID
270 mm	R12-U00000-C1



### RODHOLDER, SMALL

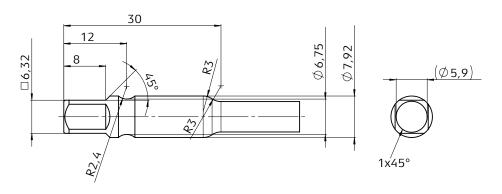


## T-QUICK CHANGE RATCHED HANDLE WITH 1/4" CONNECTOR, CANNULATED

WIDTH	HEIGHT	ITEM-ID
116 mm	104 mm	R21-HT23XX-B3




#### MEASURES COUNTERPART

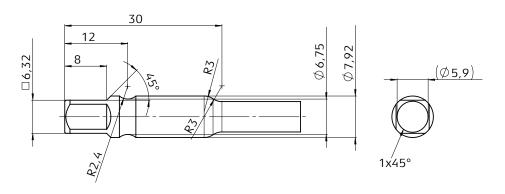




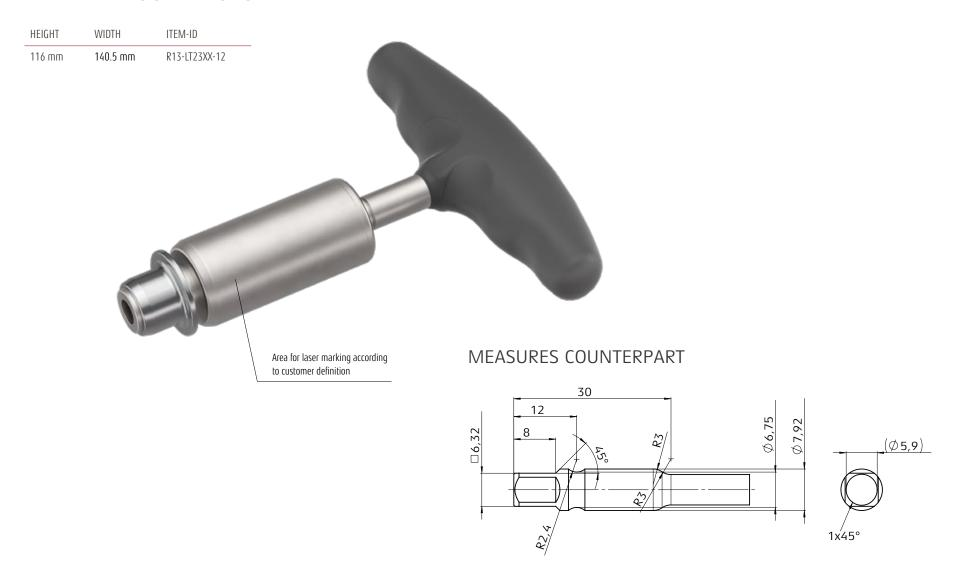
## STRAIGHT-QUICK CHANGE RATCHED HANDLE WITH 1/4" CONNECTOR, CANNULATED



#### MEASURES COUNTERPART




## T-TORQUE QUICK CHANGE HANDLE 12NM WITH 1/4" CONNECTOR





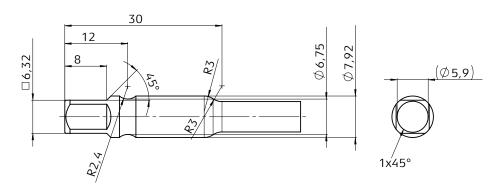
## T-QUICK CHANGE HANDLE WITH 1/4" CONNECTOR, CANNULATED

HEIGHT	WIDTH	ITEM-ID
99mm	140.5 mm	R21-HT23XX-A3



### Area for laser marking according to customer definition

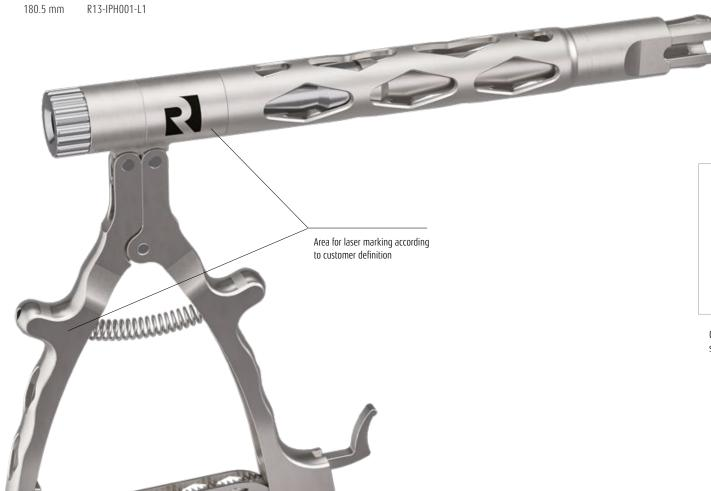
#### MEASURES COUNTERPART



### PERSUADER L-FORM, DISMOUNTABLE

 LENGTH
 HEIGTH
 ITEM-ID

 255 mm
 180.5 mm
 R13-IPH001-L1






Can be customized according to specific screw design



### PERSUADER STRAIGHT-FORM, DISMOUNTABLE



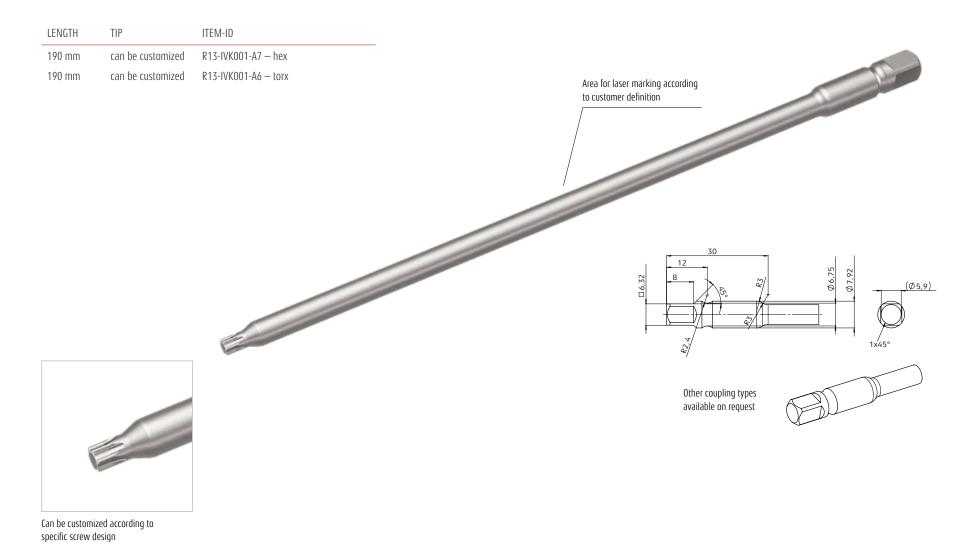
Can be customized according to specific screw design



### PERSUADER TOWER-FORM, DISMOUNTABLE

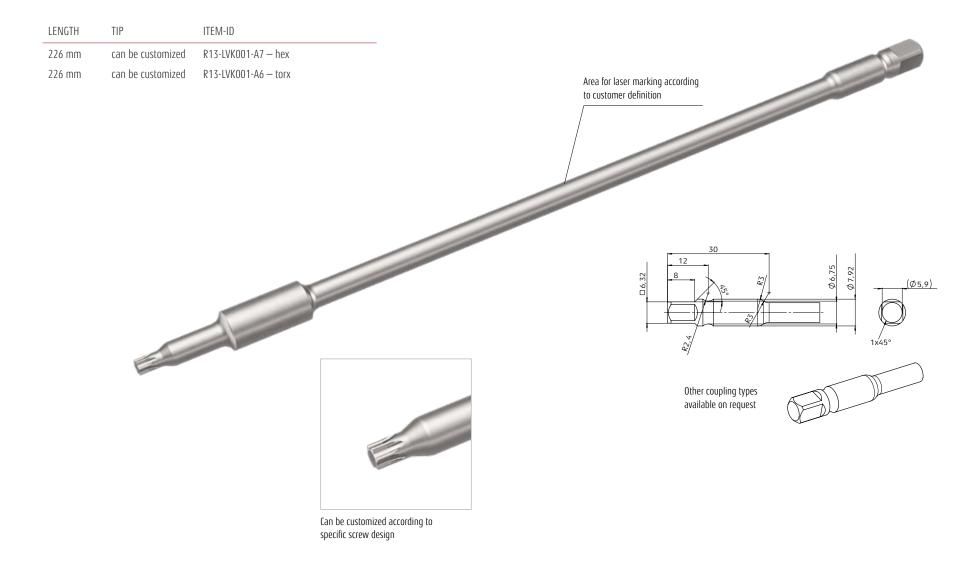


### SCREWDRIVER REPOSITION WITH HEX/TORX AND SQUARE ADAPTER 1/4"



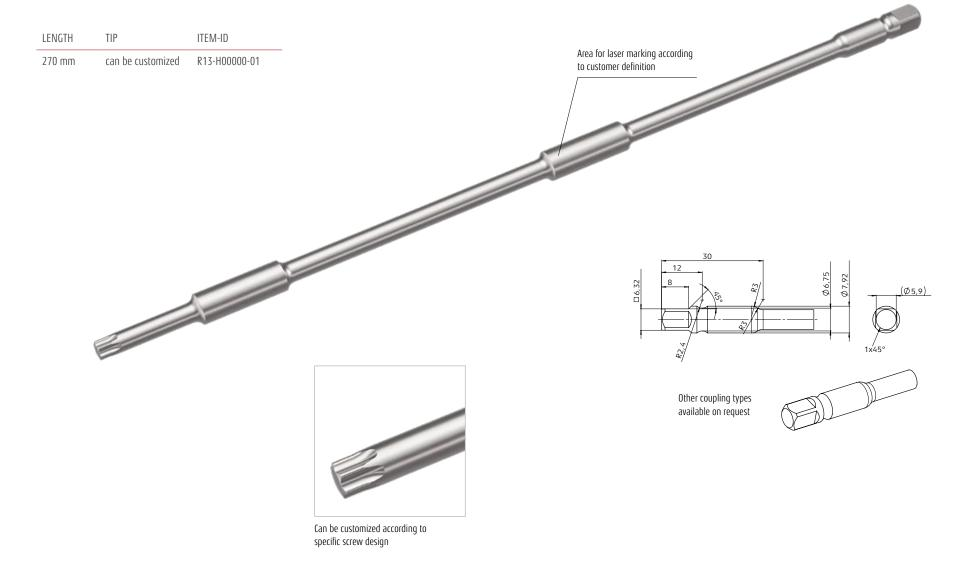


### SCREWDRIVER WITH HEX/TORX AND SQUARE ADAPTER 1/4"






### NUTHOLDER WITH TORX AND SQUARE ADAPTER 1/4"



### REDUCTION SCREW HEAD BREAKER




Can be customized according to specific screw design



### HEXAGONAL EYE KEY





Can be customized according to specific screw design



### ROD PUSHER, STRAIGHT WITH SILICONE HANDLE






### ROD PUSHER, CURVED WITH SILICONE HANDLE



### ROD FORK





### ROD FORK WITH SQUARE ADAPTER 1/4"

LENGTH	ITEM-ID
198.5 mm	R13-LVK100-R1

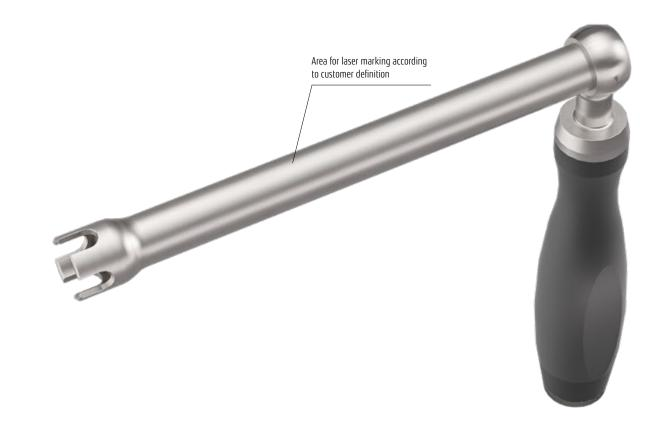


### COUNTER TORQUE WITH SILICONE HANDLE

LENGTH	HEIGHT	ITEM-ID	
180 mm	158 mm	R13-LD23XX-CT	



Can be customized according to specific screw design



# COUNTER TORQUE WITH SQUARE ADAPTER 1/4"


LENGTH	HEIGHT	ITEM-ID	
180 mm	56 mm	R13-IVK100-CT	



Can be customized according to specific screw design

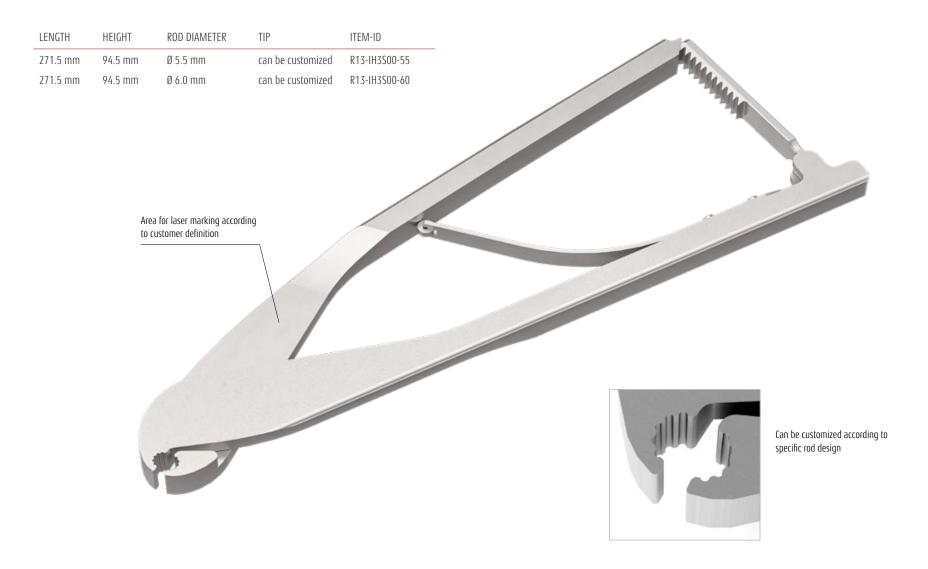


# ROD BENDER

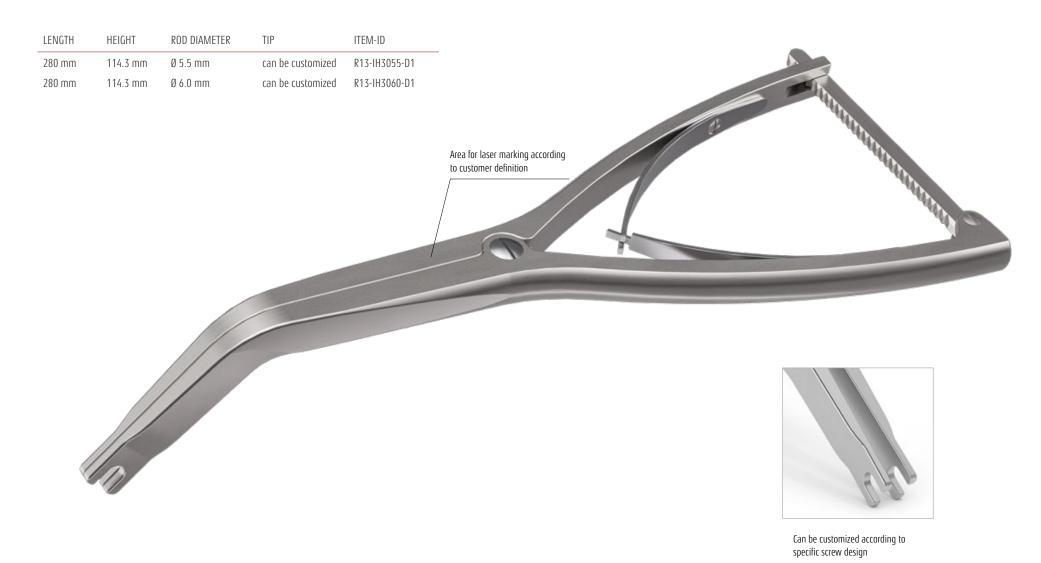




# ROD HOLDER, STABLE




# DISTRACTOR FORCEPS

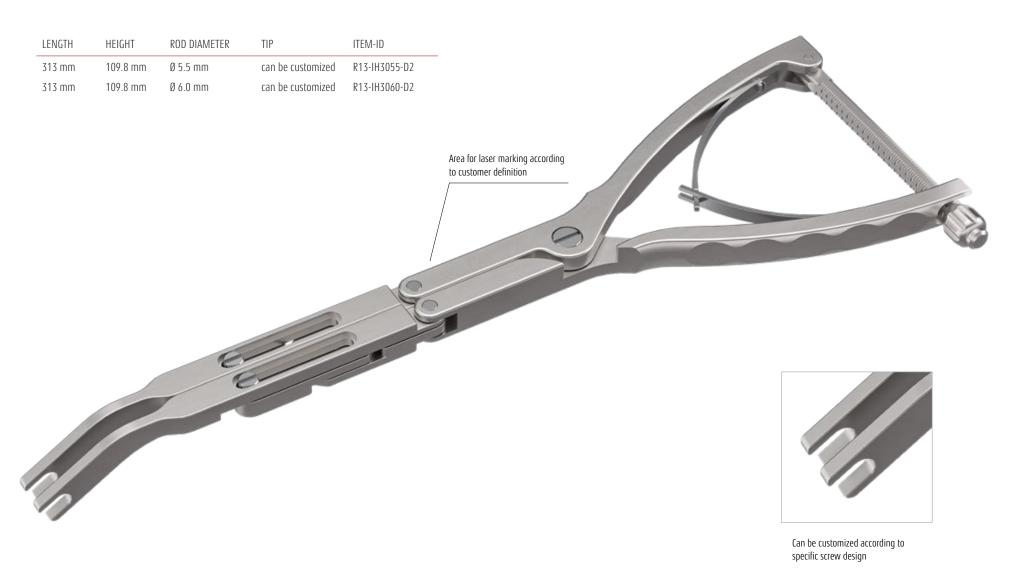




# COMPRESSOR FORCEPS

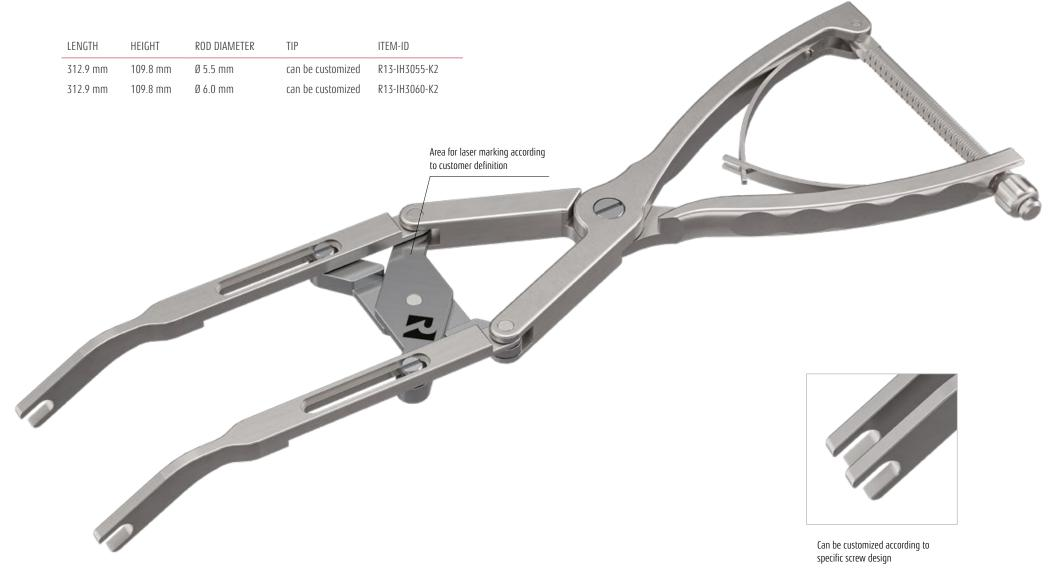


# PARALLEL-DISTRACTOR FORCEPS





# PARALLEL-COMPRESSOR FORCEPS













# INSITU-BENDER, LEFT

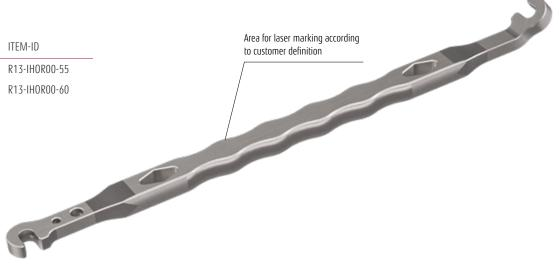


# INSITU-BENDER, RIGHT





Can be customized according to specific screw design



### SILICONE HANDLES

#### **AVAILABLE COLORS**

SINGLE COLOR	BICOLOR CODE	COLOR	
01	Α	RAL 1016	sulfur yellow
02	В	RAL 1006	maize yellow
03	С	RAL 2004	pure orange
04	D	RAL 3000	flame red
05	E	RAL 6010	grass green
06	F	RAL 5015	sky blue
07	G	RAL 5002	ultramarine blue
08	Н	RAL 5010	gentian blue
09	I	RAL 7031	blue grey
10	J	RAL 9005	jet black
11	K	RAL 4008	signal violet
12	L	RAL 3001	signal red
13	M	RAL 1107077	neon green
14	N	RAL 7036	grey
15	0	Stainless steel	
16	P	PPSU	

#### **COLOR CODES**

The XX in the item number must be replaced with the corresponding color code, e.g. 04 for single red color.

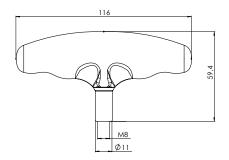
Bicolor handles have a two letter code, e.g. RXX-1XXX**FB**-XX, for double color handle in blue/orange, where the first letter specifies main color, second letter for spot color.

All materials are conform to regulatory requirements.

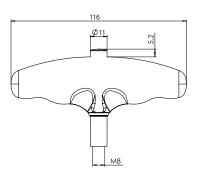


#### T-HANDLES











#### STRAIGHT HANDLES

110 Other handle types and D23-110-M8 (10.491)customizations available on request silicone length: 110 mm overall length: 132 mm 161,2 12 (9) 132 8,2 D25-132-M8 (12.420) Ø11 Ø25 silicone length: 132 mm overall length: 161.2 mm 0,5 x45° 260,50 248,50 D29-230-M8 (230) (14.460) Φ29 Φ35,50 silicone length: 230 mm overall length: 260.5 mm 194,8 (163) E23-163-M8 (16.895) <u>φ11</u> (φ23) silicone length: 163 mm overall length: 194.8 mm 132,2 (104) E23-104-M8 (16.890) silicone length: 104 mm overall length: 132.2 mm

132

# SILICONE HANDLES

# Coupling systems

#### **KNOBS**

K41-059-M8 (13.070)

silicone length: 59.5 mm overall length: 90 mm

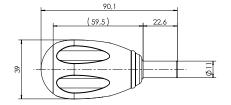


K48-085-M8 (14.890) silicone length: 85 mm overall length: 115 mm





LARGE AO



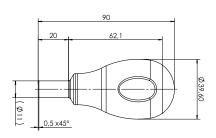
Ø94.6 Ø85 Ø 16





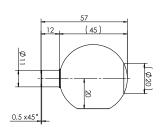
K40-063-M8 (10.590)

silicone length: 63 mm overall length: 90 mm



K45-M8 (13.415)

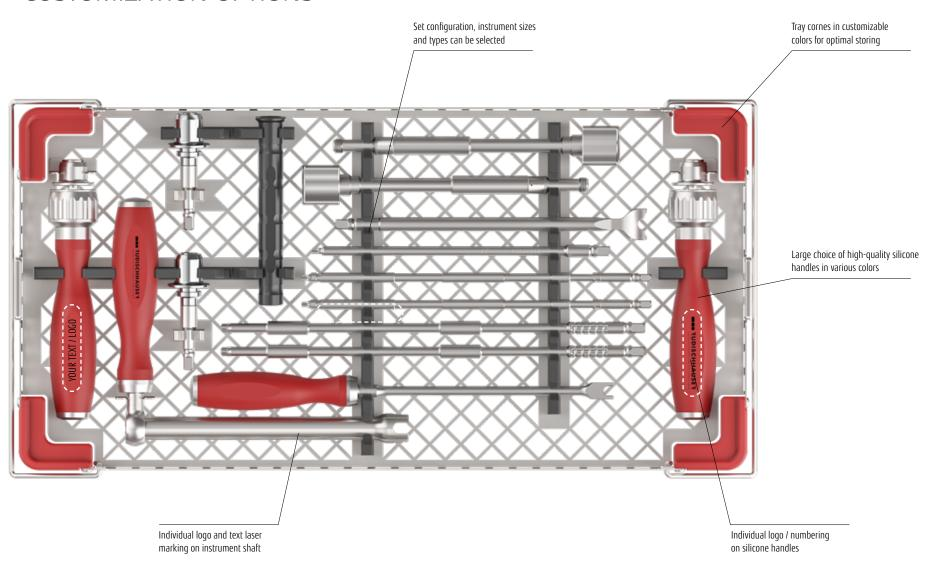
silicone length: 45 mm overall length: 57 mm





Dimensions and specifications available on request

# **CUSTOMIZATION OPTIONS**



# ABOUT RUDISCHHAUSER GMBH

We are your contract manufacturer and development partner for superior-quality instruments and implants in all areas of spinal surgery, orthopaedics and traumatology. Employing the latest technology for development and manufacturing, we meet the regulatory requirements through validated processes and procedures to ensure your competitiveness in the international market.

Simply e-mail or call us. We welcome any challenge.


















SPECIALIST IN SPINE, ORTHO & TRAUMA INSTRUMENTS AND IMPLANTS

**QUALITY IS OUR BUSINESS** 

#### **RUDISCHHAUSER**

Surgical Instruments Manufacturing GmbH Gänsäcker 28 Phone +49 7462 945629-0 78532 Tuttlingen info@rudischhauser.com

Germany





